Features


• Short wavelength

• TE mode

Applications

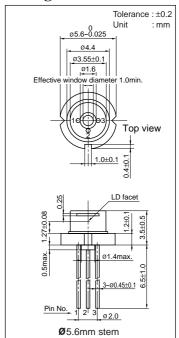
• Low threshold current

• DVD-ROM/PLAYER

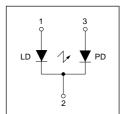


Red Laser Diode

Package Dimensions



Pin Connection



Electrical and Optical Characteristics 1) 2) at Tc=25°C

Parameter		Symbol	Condition	Min.	Тур.	Max.	Unit
Threshold Current		Ith	CW	-	25	40	mA
Operating Current		Iop	Po=5mW	-	35	50	mA
Operating Voltage		Vop	Po=5mW	-	2.3	2.6	V
Lasing Wavelength		λp	Po=5mW	645	650	660	nm
Beam 3)	Perpendicular	$\theta \perp$	Po=5mW	25	30	35	0
Divergence	Parallel	θ //	Po=5mW	7	8	10	0
Off Axis	Perpendicular	$\Delta \theta \bot$	-	-	-	±3	0
Angle	Parallel	$\Delta \theta$ //	-	-	-	±2	0
Differential Efficiency		dPo/dIop	-	0.3	0.5	0.8	mW/mA
Monitoring Output Current		Im	Po=5mW	0.08	0.2	0.4	mA
Astigmatism		As	Po=5mW	-	8	-	μm

1) Initial values 2) All the above values are evaluated with Tottori Sanyo's measuring apparatus

3) Full angle at half maximum Note : The above product specification are subject to change without notice.

SANYO Electric Co., Ltd. Semiconductor Company TOKYO OFFICE Tokyo Bldg., 1-10, 1 Chome, Ueno, Taito-ku, TOKYO, 110-8534 JAPAN

Absolute Maximum Ratings at Tc=25°C

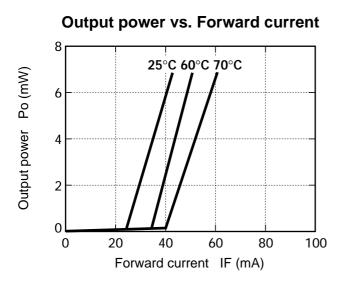
• High operating temperature : 5 mW at 70°C

Parameter		Symbol	Ratings	Unit	
Light Output CW		Ро	7	mW	
Reverse Voltage	Laser PD	VR	2 30	V	
Operating Tempera	ature	Topr	-10 to +70	°C	
Storage Temperatu	ire	Tstg	-40 to +85	°C	

: 650 nm (Typ.)

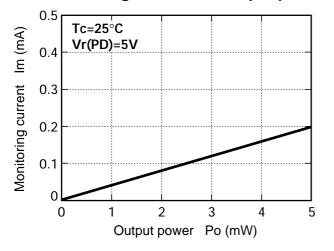
: Ith = 25 mA (Typ.)

Characteristics

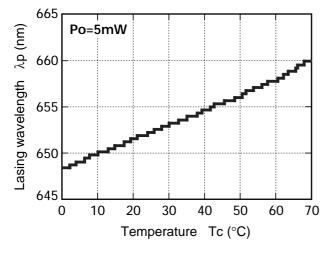


Threshold current vs. Temperature 100 80 Threshold current Ith (mA) 60 40 20 10 0 10 20 30 40 50 60 70 Temperature Tc (°C)

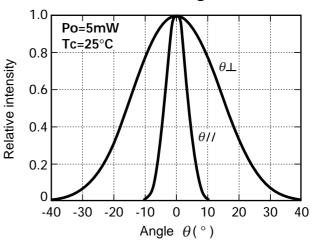
Monitoring current vs. Output power



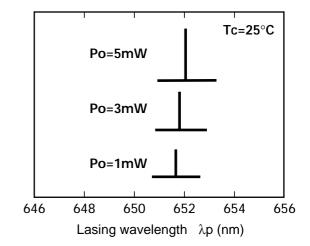
Lasing wavelength vs. Temperature



Beam divergence



Lasing wavelength vs. Output power



Relative intensity



- No products described or contained herein are intended for use in surgical implants, life-support systems, aerospace equipment, nuclear power control systems, vehicles, disaster / crime-prevention equipment or the like, and the failure of which may directly or indirectly cause injury, death or property loss.
- 2. Anyone purchasing any products described or contained herein for an above-mentioned use shall:
 - 1) Accept full responsibility and indemnify and defend SANYO ELECTRIC CO.,LTD., it's affiliates, subsidiaries and distributors or any of their officers and employees, jointly and severally, against any and all claims and litigation and all damages, costs and expenses associated with such use.
 - 2) Not impose any responsibility for any fault or negligence which may be cited in any such claim or litigation on SANYO ELECTRIC CO., LTD., it's affiliates, subsidiaries and distributors or any of their officers and employees jointly or severally.
- Information (including circuit diagrams and circuit parameters) disclosed herein is for example only; it is not guaranteed for mass production, SANYO believes the information disclosed herein is accurate and reliable, but no guarantees are made or implied regarding it's use or any infringements of intellectual property rights or other rights of third parties.

Precautionary instructions in handling gallium arsenic products

Special precautions must be taken in handling this product because it contains, gallium arsenic, which is designated as a toxic substance by law. Be sure to adhere strictly to all applicable laws and regulations enacted for this substance, particularly when it comes to disposal.

Manufactured by ; Tottori SANYO Electric Co., Ltd.

LED Business Unit 5-318, Tachikawa-cho, Tottori City, 680-8634 Japan TEL: +81-857-21-2137 FAX: +81-857-21-2161